

#### Electronic small pressure switch

# **PPE** Series





#### Overview

Pressure switch PPE series is trimmer setting type semiconductor pressure switch developed for pneumatic / vacuum systems. Usage is flexible due to small shape and 3 types of connecting port (R1/8, 6 dia. plugs and 6 dia. push in joint).

#### **Features**

- Semiconductor pressure sensor
   Used semiconductor sensor pressure detection, high precision
   and high reliability are achieved.
- 2 wire

Due to 2 wire type, wiring man-hours is reduced, and both PLC input formats (sauce and sink) can be used.

- High withstanding pressure
- Withstanding pressure of negative pressure type (V01) is as high as 0.6MPa, so the product can withstand to vacuum break by pressurization.
- Reverse connection / over current protection circuit integrated A protective circuit for improper wire connection (reverse connection, load short circuit) is integrated.
- Wide port sizes.
- R1/8
- 6 dia. plug
- 6 dia. push in joint
- CE marking

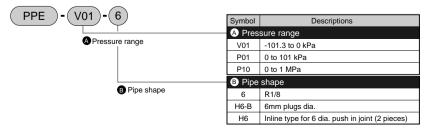
CE marking					
Model no.	Vacuum	Positive pressure			
Descriptions	PPE-V01- Note 1	Note 1 PPE-P01-	Note 1 PPE-P10-		
Pressure range	-101.3 to 0kPa	0 to 100kPa	0 to 1MPa		
Name plate color Note 2	Red	Green	Blue		
Pressure sensitive element	Carri	Carrier diffusion type semiconductor strain gauge			
Applicable fluid		Air / dry compressed air			
Withstanding pressure	0.6MPa	0.3MPa	1.5MPa		
Repeatability		± 1%F.S.			
Hysteresis		3%F.S. or less			
Temperature characteristics		± 3%F.S.			
Load voltage		DC10 to 30V			
Load current		5 to 50mA			
Internal voltage drop		4V or less			
Leakage current		1mA or less			
Light display	\	When power turns ON, yellow LED lights			
Lead wire length	Standard 3m	Standard 3m (oil resistant vinyl cabtire code 2-conductor 0.15mm²)			
Ambient temperature range		0 to 50 °C (to be unfrozen.)			
Protective structure		Equivalent to IEC standards IP65			
Pipe method		R1/8, 6 dia. plug and 6 dia. push in joint			

Note 1. Section is matched to piping section. (Refer to how to order.)

Note 2. Name plate color is changed per pressure range. (To prevent improper use.)

#### How to order

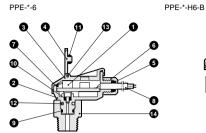
Specifications

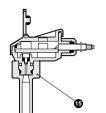


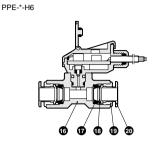
# Internal structure drawing / dimensions

## Internal structure and parts list

\_\_\_\_\_





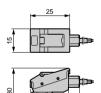


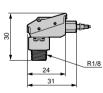
No.	Parts name	Material	No.	Parts name	Material
	Pressure sensor	Carrier diffusion type semiconductor strain gauge		O ring	Nitrile rubber
	Body	PBT (glass fiber 30%)		Stopper	Stainless steel
	Cover	Polycarbonate		Spring pin	Stainless steel
	Trimmer cover	Polycarbonate		R1/8	PBT (glass fiber 30%)
	Bush	Nitrile rubber		Plug	PBT (glass fiber 30%)
	Bush	Holder aluminum		Push-in joint	PBT
	Cover gasket	Silicon rubber		Packing seal	Nitrile rubber
	Lead wire (3m)	Polyvinyl chloride		Chuck	Brass (electroless nickeling)
	O ring	Nitrile rubber		Outer ring	Brass (electroless nickeling)
	O ring	Nitrile rubber		Push ring	Polyacetal

# Dimensions

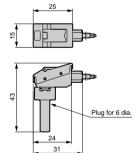
PPE-\*-6



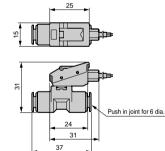




PPE-\*-H6-B



PPE-\*-H6





#### Electronic small pressure sensor Analog output type

# PPE-\*A Series





#### Overview

Pressure sensor PPE-A series is semiconductor pressure sensor developed for pneumatic and vacuum systems.

Output promotional to impressed voltage; 1 to 5V (analog output).

Usage is flexible due to a small shape and 3 types of connecting ports (R1/8, 6 dia. plug and 6 dia. push in joint) .

#### **Features**

- · Semiconductor pressure sensor
  - Used semiconductor sensor pressure detection, high precision and high reliability are realized.
- Analog output
- Analog output proportional to impressed voltage (1 to 5V).
- Power supply indicator light
- When power is energized, green LED lights to show operational state at energized.
- Integrating protective circuit to prevent power supply reverse connection / load short circuit
  - A protective circuit for improper wire connection (power supply reverse connection, load short circuit) is integrated.
- · Wide port size
- R1/8
- 6 dia. plug
- 6 dia. push in joint

Model no.	Vacuum	Positive pressure			
Descriptions	PPE-V01A- Note 1	PPE-P01A- Note 1	PPE-P10A- Note 1		
Pressure range	0 to -100kPa	0 to 100kPa	0 to 1MPa		
Name plate line color Note 2	Red	Green	Blue		
Pressure sensitive element	Carri	Carrier diffusion type semiconductor strain gauge			
Applicable fluid		Air / dry compressed air			
Withstanding pressure MPa	0.3	0.3	1.5		
Accuracy	± 1%F.S. or less				
Linearity	± 0.3%F.S. or less				
Analog output V	1 to 5 (output impedance 1KΩ)				
Power voltage V	D	DC12 to 24 ± 10% (ripple ratio 1% or less)			
Current consumption mA		10 or less			
Light display	Whe	When power supply turns on, green LED lights.			
Lead wire length	Standard 3m (oil	Standard 3m (oil resistant vinyl cabtire code, 3-conductor and 0.15mm²)			
Protective circuit	Power supply re	Power supply reverse connection protection, load phase fault protection			
Ambient temperature °C		0 to 50 (to be unfrozen.)			
Temperature characteristics		± 0.12%F.S. / °C or less			
Insulation resistance		$20M\Omega$ and over at DC500V			
Withstanding voltage	<u> </u>	AC1000V for 1 min.			
Vibration resistance	10 to 55Hz co	10 to 55Hz compound amplitude 1.5mm 4 hours per XYZ directions			
Protective structure		Equivalent to IEC standards IP65			

R1/8, 6 dia. plug and 6 dia. push in joint

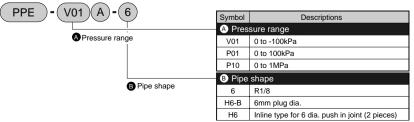
Note 1: 
section is matched to piping section. (Refer to how to order.)

Note 2: Name plate line color is changed per pressure range. (To prevent improper use.)

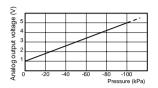
#### How to order

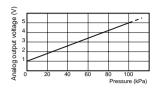
Pipe method

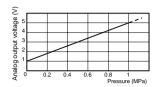
Specifications



#### Technical data / internal structure / dimensions

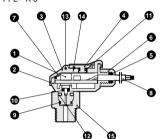






### Internal structure and parts list

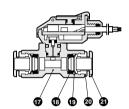
• PPE-\* A-6



• PPE-\* A-H6-B



• PPE-\* A-H6



No.	Parts name	Material	No.	Parts name	Material
1	Pressure sensor	Carrier diffusion type semiconductor strain gauge	12	Stopper	Stainless steel
2	Body	PBT (glass fiber 30%)	13	Spring pin	Stainless steel
3	Cover	Polycarbonate	14	Shield seat	Aluminum
4	Trimmer cover	Polycarbonate	15	R1/8	PBT (glass fiber 30%)
5	Bush	Nitrile rubber	16	Plug	PBT (glass fiber 30%)
6	Bush holder	Aluminum	17	Push-in joint	PBT
7	Cover gasket	Silicon rubber	18	Packing seal	Nitrile rubber
8	Lead wire (3m)	Polyvinyl chloride	19	Chuck	Brass (electroless nickeling)
9	O ring	Nitrile rubber	20	Outer ring	Brass (electroless nickeling)
10	O ring	Nitrile rubber	21	Push ring	Polyacetal
11	O ring	Nitrile rubber			

## **Dimensions**



(File name: Page 900 or Ending 27)

### • PPE-\* A-6



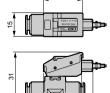


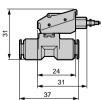
#### • PPE-\* A-H6-B





#### • PPE-\* A-H6





# Cautions

- Analog output accuracy is also affected by self exoergic at energized other than temperature characteristics. Provide enough stand-by time (5 min. and over after energizing) before staring operation.
- Refer to precautions in PPE-\*A series section (Page 853 and 854) for detailed cautions for wiring methods.